



Sets of sports fields



Bunker	Pcs	Price For one, \$	Total price, \$
Giant Wing	4		
Giant Brick	2		
Total	6		

^{*} PRO series - bunkers with water bladders





Bunker	Pcs	Price for one, \$	Total price, \$
Cylinder	4		
Tree	4		
Tall Cake	4		
Cake	4		
Dorito medium	6		
Dorito Small	2		
Snake Beam	6		
Temple	4		
Temple maya	4		
Mini Win	4		
Giant Wing	4		
Giant Brick	2		
Total	48		

^{*} PRO series – bunkers with water bladders





field





Bunker	Pcs	Price for one, \$	Total price, \$
Cylinder	4		
Tree	8		
Tall Cake	4		
Cake	4		
Dorito medium	5		
Dorito Small	2		
Snake Beam	6		
Wing	2		
Temple	4		
Temple maya	4		
Mini Race	6		
PSP Race	1		
Total	50		

^{*} PRO series – bunkers with water bladders





Bunker	Pcs	Price for one, \$	Total price, \$
Brick	2		
Cake	4		
Temple	2		
Snake Beam	2		
Tree	4		
Mini Win	2		
Dorito Small	2		
Dorito medium	2		
Cylinder	2		
Tall Cake	2		
Total	24		

^{*} PRO series – bunkers with water bladders





Utility set

For lasertag, archeritag (bow shooting) and nerf



Bunker	Pcs	Price For one, \$	Total price, \$
Window	2		
Wedge	4		
Corner	2		
Temple	4		
Tree	4		
Tall Cake	4		
Total	20		





Set For away games

and laser tag tournaments





Bunker	Pcs	Price for one, \$	Total price, \$
Temple	2		
Tall Cake	2		
Cake	4		
Tree	4		
Mini Win	2		
Total	14		

^{*} PRO series – bunkers with water bladders





Bunker	Pcs	Price for one, \$	Total price, \$
Temple	4		
Dorito Small	2		
Dorito medium	2		
Temple maya	2		
Tall Cake	4		
Tree	2		
Total	16		

^{*} PRO series – bunkers with water bladders



Color options for PVC material

(The color can differ a lot from the real color of the material on different displays)

































Elements of construction

Carry handle

Valve plug



Pneumatic valve



Protective clasp



NEW! Sport classic valve





Dimensions:

2 x 1,2 m



Dimensions:





Cylinder






Dimensions: 2,1 x 2,5 x 2,75 m

1,7 x 1,7 x 1,7 m









Dorito small



Dimensions: **1,5 x 1 x 1 m**











Tall Cake

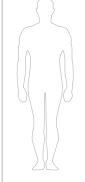
Dimensions:

Dimensions:












Wing

Snake Beam



Dimensions: 2,25 x 1,25 m

Dimensions: 1,5 x 1,5 x 1,5 m





Cone

Temple

Dimensions:

2,5 x 1,5 x 1,5 m

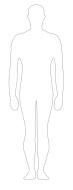


Dimensions: 2 x 1,25 x 0,5 m





Temple Maya



Mini M





Dimensions:

2,3 x 4,8 x 1 m



PSP Race

Dimensions:

1,25 x 1,5 x 0,75 m



Brick

m 1,3 x 1,5 x 0,5 m





Mini Race

Dimensions:

2,5 x 1,5 x 0,5 m



Mini Win





Millennium M



Giant medusa





M extension



Medusa



Dimensions: **6 x 3 x 0,75 m**



WIN

Dimensions: **2,5×1,5×1,5 m**




Giant Wing



Dimensions: **3×1,5×1,5 m**



Dimensions: **1,5 x 0,75 x 0,4 m**





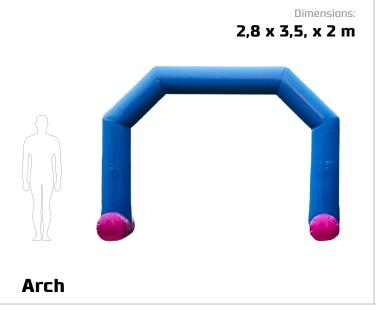
Eskimo



Figures For drone racing










Bunker	Pcs	Price for one, \$	Total price, \$
High Tower	2		
Arch	8		
Total	10		




Tactical «AIRBUNKER» Bunkers



The cost estimate of a 20 Bunker set

(Tactical series for laser tag and nerf)

Bunker	Pcs	Price for one, \$	Total price, \$
High wall	2		
Window	4		
Wedge	4		
Low wall	4		
Corner	6		
Total	20		



The cost estimate of a 32 Bunker set

(Tactical series for laser tag and nerf)

Bunker	Pcs	Price for one, \$	Total price, \$
High wall	6		
Window	6		
Wedge	6		
Low wall	6		
Corner	8		
Total	32		



Color options for PVC material

(The color can differ a lot from the real color of the material on different displays)

































Elements of construction

Connection belt



Pneumatic valve with velcro protection



Elastic bands for mounting



Loads with sand





Thickness: Dimensions: 26 cm 1,9 x 2,1 m



High wall

Толщина: Размеры: 26 cm 1,2 x 1,2 M





Low wedge

Thickness:

26 cm









Window

Thickness:

26 cm

Dimensions: 1,9 x 1,2 m





High wedge

AIRBUNKER

Thickness: **26 cm**

Dimensions:

1,2 x 1,2 m

Thickness: Dimensions: **26 cm 1,2 x 1,6 m**







High corner



Corner

Thickness: **26 CM**

Dimensions:

1,9 x 1,2 M

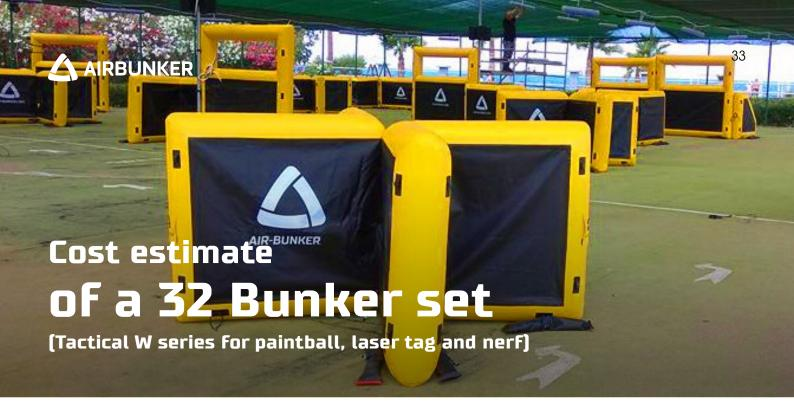




Low wall



Tactical «Airbunker Tactical W»* Bunkers



Bunker	Pcs	Price for one, \$	Total price, \$
High wall W	4		
Window W	6		
Wedge W	6		
Doorway W	2		
Low wall W	6		
Corner W	8		
Total	32		



Bunker	Pcs	Price for one, \$	Total price, \$
High wall W	8		
Window W	8		
Wedge W	8		
Doorway W	4		
Low wall W	10		
Corner W	12		
Total	50		



Thickness: Dimensions: 26 cm 2,1 x 2,1 m



High wall W

Thickness: Dimensions: 26 cm 1,2 x 1,2 m




Wedge W

Thickness:

26 cm







Window W

Thickness: 26 cm

Dimensions: 2,1 x 1,6 m





High wedge W



Thickness: **26 cm**

Dimensions: **1,2 x 2,1 m**

Thickness: **26 cm**

Dimensions:











Low wall W

Doorway W

Thickness:

26 cm

Dimensions: **1,2 x 1,2 m**

Thickness: **26 cm**

Dimensions:

1,2 x 1,6 m









Corner W

High corner W



Transport bag 1 x 1 x 1 m



Loads for sport inflatable bunkers

Dimensions: **0,6 x 0,25 m**



Loads for tactical inflatable bunkers

Dimensions: **0,6 x 0,125 m**







Water bladder in inflatable Bunkers is a special isolated compartment, which is located in the lower part inside the bunker. This compartment is intended for filling bunkers with water and installing them on the field without additional fastenings (sandbags, pegs, etc.) Bunkers with a water filled compartment do not require additional fixation at the site and have the "roly-poly" effect when they fall. That is, when a player collides with a bunker on the field, it always remains in its place due to the weight of water that makes it immobile (the weight of the water filled compartment is from 50 to 100 kg). And when the bunker falls on its side, due to the pressure of water in the isolated compartment inside, the bunker returns to its original position (see Video review).

In the bunkers of the Pro series, the valve for filling with water is under the bunker.





IMPORTANT!

Bunkers of the Pro series can be operated with or without a water-filled compartment. The bunker is simply pumped with air and placed on the field. In all the bunkers of the Pro series, there is also a rail for fastening the bunkers on the field with the help of loads, pegs, etc.

The fastening system with water filling reliably fixes inflatable bunkers and ensures their stable position. Installation of products does not require special knowledge and tools. Compartments of water bladders are filled with water, according to the instruction.



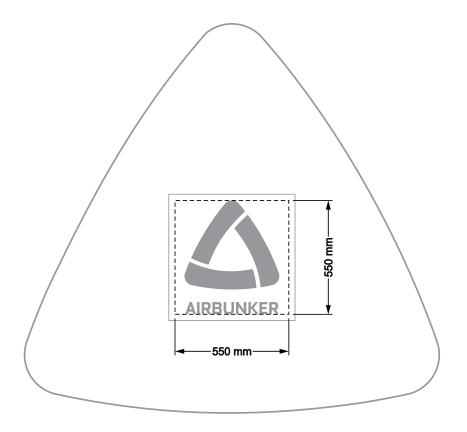


NEW

Branding

Drawing your logo on the bunker on order





The cost of one logo

(for drawing on the Figure)

From 10 pieces
 \$11 For one logo

Layout requirements

(for drawing a logo on the figure)

- Formats: cdr, ai, eps, svg
- Vector image only (bitmap images disguised as vector format are not accepted)
- All layers must be merged into one (not grouped, but merged)
- The logo must be of one solid color (the color is not important)
- Lines must be at least 1mm thin



Recommendations on the number of loads and logos for sports Bunkers

Bunker	Number of loads	Number of logos
Cylinder	4	2
Tree	4	2
Dorito medium	3	1
Dorito Small	3	1
Tall Cake	3	3
Cake	3	3
Wing	4	2
Snake Beam	4	-
Cone	4	-
Temple	4	4
Temple maya	4	4
Mini M	4	2
Millennium M	12	-
M Extension	4	-
Giant Medusa	4	2



Recommendations on the number of loads and logos for sports Bunkers

Bunker	Number of loads	Number of logos
Medusa	4	2
PSP Race	8	2
Mini Race	4	2
WIN	8	4
Mini WIn	4	1
Brick	4	2
Giant Wing	6	4
Giant Brick	6	4

Recommendations on the tactical inflatable bunkers by "Airbunker"

Bunker	Number of loads	Number of logos
High wall	4	2
Window	4	2
Wedge	4	2
Low wall	4	2
Corner	5	2



Recommendations on the inflatable bunkers "Airbunker Tactical W"

Bunker	Number of loads	Number of logos
High wall W	4	2
Window W	4	2
Wedge W	4	2
Doorway W	4	2
Low wall	4	2
Corner W	5	2



lasertag.net

EUROPE

Kaupmehe tn 7-120 Tallinn Harjumaa 10114, Republic of Estonia